

Design reality Domus 3 Version Pegasus

Domus3D®

the most diffused interior design software











Imagine, design, deliver

DOMUS3D® IS
THE OFFICIAL
SOFTWARE
ADOPTED
BY MAJOR
MANUFACTURERS
OF FURNITURE,
TILES AND
SANITARY WARE







Successful Manufacturers and Retailers have been using DomuS3D® for many years due to its...

EXPERIENCE

IT'S THE LEADING SOFTWARE IN

CERAMIC TILES AND SANITARY WARE

MARKETS, BEING WIDELY USED BY MOST

IMPORTANT MANUFACTURERS AND

RETAILERS ALL OVER THE WORLD

CATALOGUES LIBRARY, always updated

MATICAD CATALOGUES DEPARTMENT IS INVOLVED DAY BY DAY IN SETTING UP AND KEEPING UP-TO-DATE MOST IMPORTANT CATALOGUES... IMPOSSIBLE TO MISS IT!

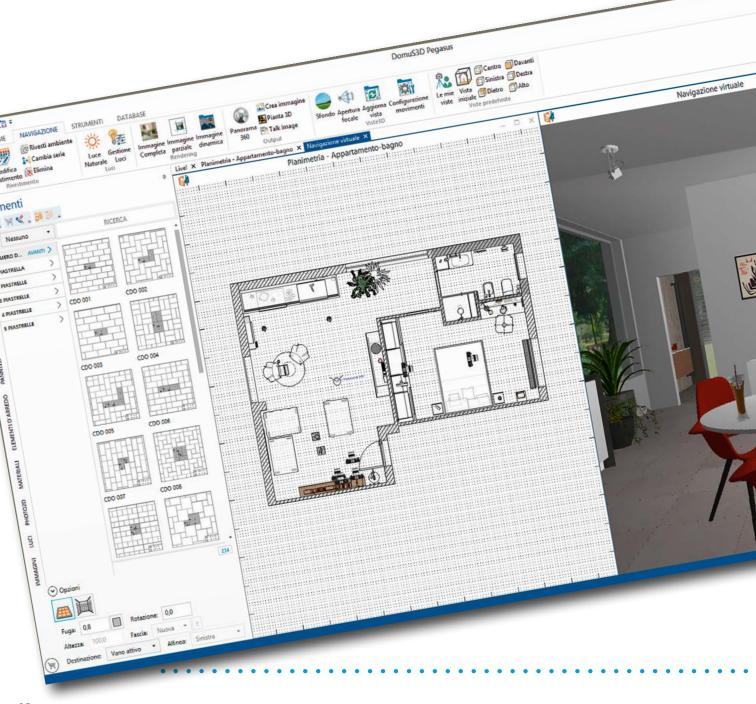
EASE of use and power

IF I'M IN THE **SHOWROOM** TOGETHER WITH MY CUSTOMER, I CAN **DESIGN AD IDEA** WITH JUST A **FEW CLICKS**; INDEED, WHEN I NEED MORE, I CAN USE
ITS **POWER** IN ORDER TO **CREATE BREATH-TAKING IMAGES**

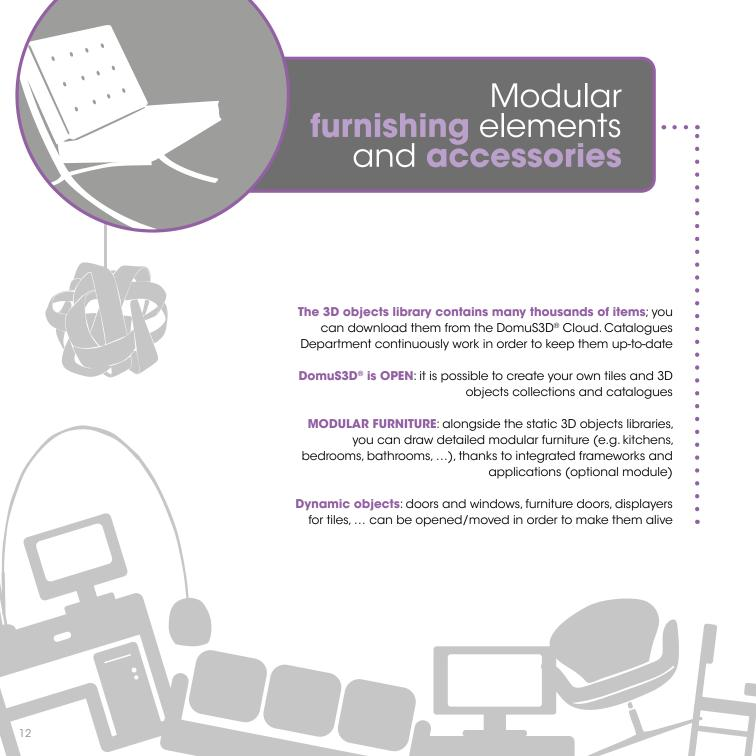












Tile layout and patterns

Thanks to dedicated features (e.g., vertical laying, frames, shower box corners, inner areas, countertops and steps..) you can **create any solution you need, no matter if it is a quick&simple or a detailed one**

You can be faster and more efficient by dragging and dropping tiles while in 3D, keeping concentrated on the architecture and look&feel of the project

More than **300 laying schemes** (patterns) are available with installation, and new ones can be downloaded from the Cloud. They will allow you to create multi-format patterns with just a few clicks

Dynamic grout and patterns alignment allow you to decide where to start tiling (hence, how to cut tiles)



Project estimate and blueprints

Anywhere in the project you can **print detailed technical** printouts for floor and walls


Technical blueprint for the installer module allows you to automatically generate a complete brochure with all needed information for a detailed installation



Project estimate can be formatted and printed using several (customisable) templates; for covering materials you can specify their waste factor


Summary brochure: when project is complete, you can automatically print a document containing all information about it. You can save it in .docx format, so that you can open and modify it even later on, by using Microsoft™ Word (not included with DomuS3D®)

Attachments: together with the project you can save any document related to the customer (email, PDF, images, Excel spreadsheets, etc...)





Professional rendering and virtual reality



The best result if considering project images can be achieved through the rendering of the scene. The final effect you will get is really emotional and absolutely realistic.

DomuS3D® gives you the power of the world leading rendering engines (V-Ray and mental ray®), made easy for the daily use thanks to sophisticated interfaces, so that anyone can achieve stunning images

You can create static or **Stereoscopic** rendered images (Stereoscopic needs **3D glasses**)

360° Panoramas of the room can be seen on your PC, published on your web site or shared with tablets and smartphones


Share projects on tablets

Using the latest smartphones and tablets it is possible to share projects, 360° Panoramas, movies and rendered images so that you **can have all details of the project with you, anytime and everywhere**

360° Panoramas can be shared on iOS and Android smartphones and tablets thanks to a dedicated, free App: DomuS3D.Box

TouchFly (optional module) allows you to customize and integrate DomuS3D® catalogue with additional documents, pricelists, images, ... It is possible to synchronize the library with your iPAD, so that you can have your catalogues with you, everywhere









Experience for your **business**



MATICAD GRANTS
MORE THAN 20
YEARS EXPERIENCE
IN CREATING
SOFTWARE TOOLS
FOR THE INTERIOR
DESIGN MARKET

